BIA-NE Resource Facilitation

Resource Facilitation (RF) is a free service through the Brain Injury Alliance of Nebraska (BIA-NE). Resource Facilitators provide support, resources, and referrals to 1) individuals with brain injury; 2) family members and caregivers; and 3) health care or other social service professionals related to brain injury. Beyond helping individuals identify and navigate resources, Resource Facilitators assist with monitoring an individual's progress.

Clients Served During Year



Support from the Brain Injury Assistance Act allowed BIA-NE to increase the number of new clients served³

309 new clients



Levels of Resource Facilitation

1

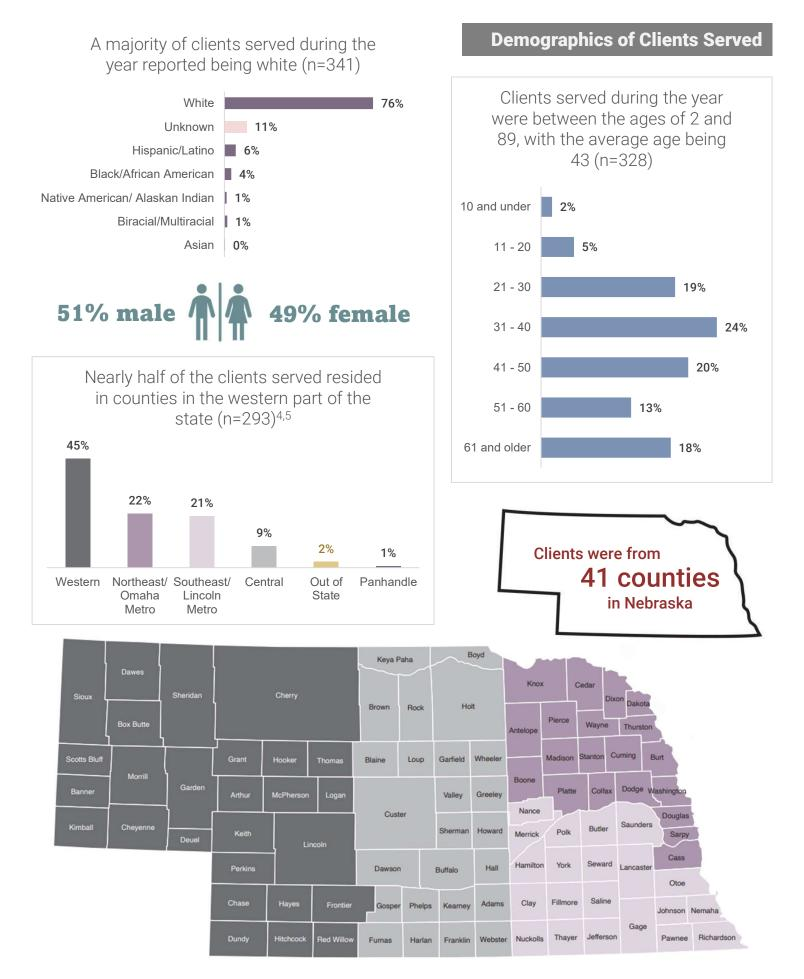
About one-third of the Resource Facilitation cases during the year were for case management (n=359)



¹ The new database allows the BIA-NE to track new and existing clients served during a specific time period. Previous reporting primarily included new clients.

² For most of the year, the BIA-NE team had 6 Resource Facilitators. However, one is primary focused on projects related to brain injury screening and does not have a substantial number of client cases.

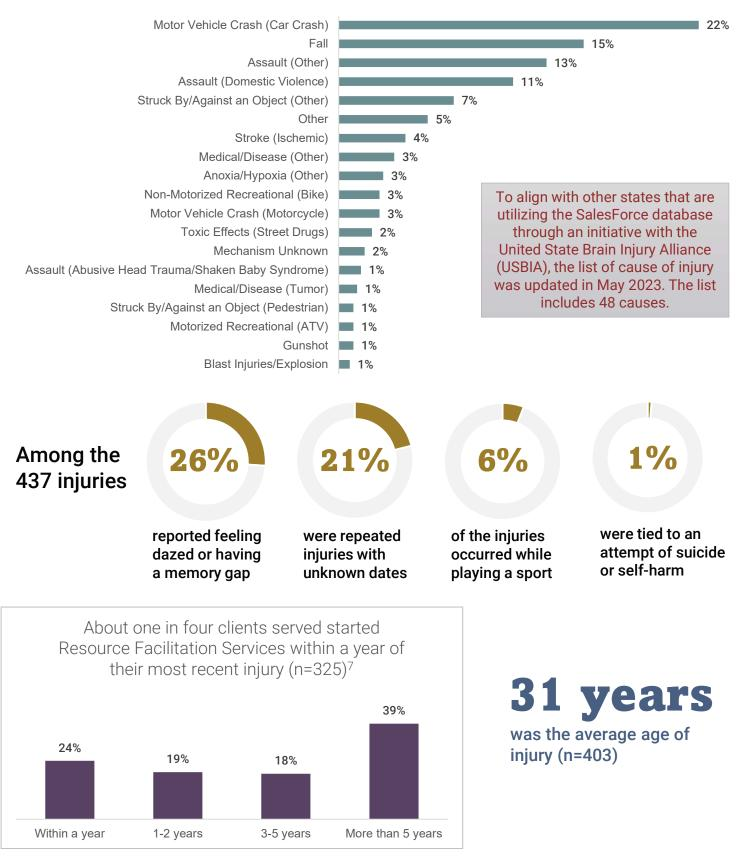
³ This number does not include individuals that may have been assisted through other agencies (i.e., an agency contacts the BIA-NE to get resources, information, or recommendations related to brain injury for one of their clients). The data included in the figure only reflected BIA-NE clients who were considered "in service" as a Resource Facilitation client in the database. Services offered to agencies to assist their clients will be tracked during the next year of funding.



⁴ Two Resource Facilitators are in the western area of the state and work directly with the Lincoln County Jail, which results in a higher number of clients being served in Lincoln county.

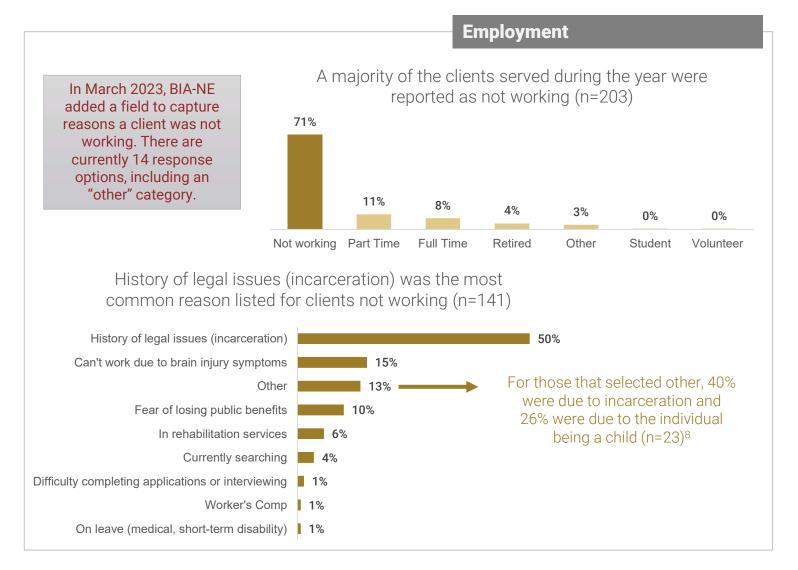
⁵ With the new database, counties in the Panhandle (11 in total) were distinguished from the 16 counties in the Western region to better understand service provision and needs.

One in five of the causes of injury from clients served during the previous year were due to motor vehicle crashes (n=437)⁶



⁶ The remaining 29 causes of injury are not included in the figure as they were not selected by any of the clients served between July 1, 2022 and June 30, 2023.

⁷ Data is based on a calculation between the service start date and the date of most recent injury. The client may have experienced other brain injuries. Three clients also had their most recent brain injury while already in services.

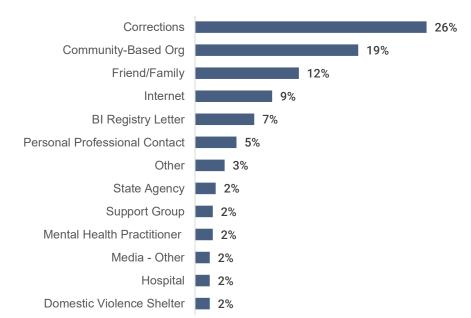


Hearing about BIA-NE



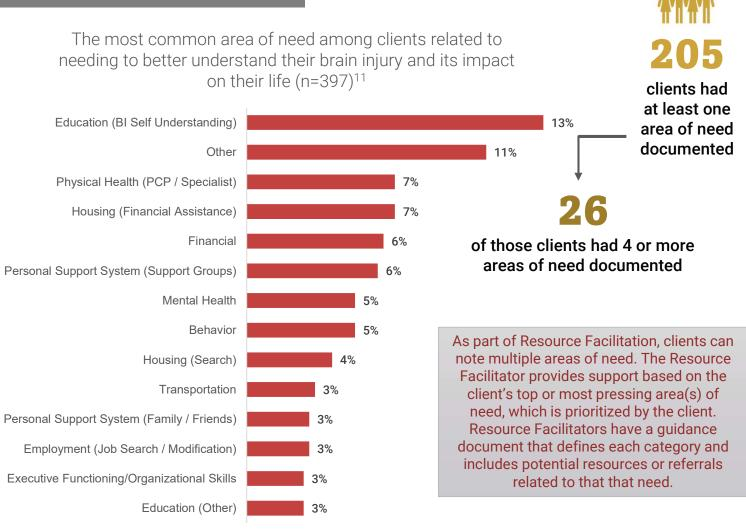
- Nebraska VR (8)
- Madonna Rehabilitation Hospital, CenterPointe, and NE Department of Health and Human Services (3)

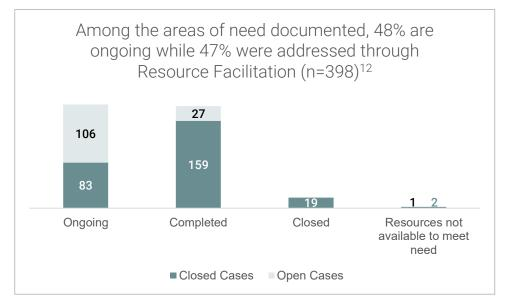
About one in four clients heard about the BIA-NE through Corrections (n=296)⁹



⁸ The high percentage of clients being unable to work due to incarceration is likely due to the work two Resource Facilitators are doing with the Lincoln County Jail.

⁹ The following accounted for 1% of the inbound referrals: Primary Care Provider; US-BIA Affiliates; ADRC; Skilled or Long-Term Care Nursing Home; Unknown; Agency on Aging; and Presentation/Event.

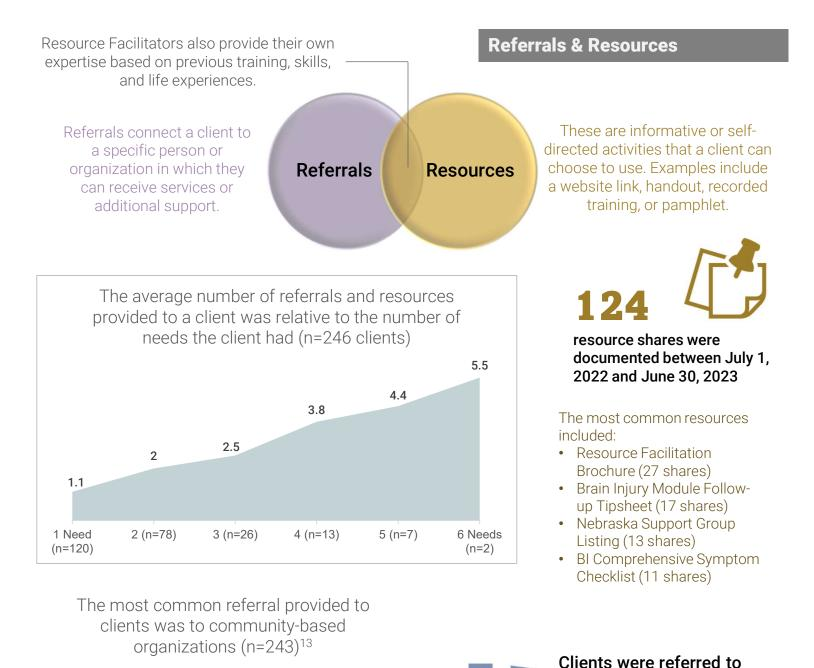


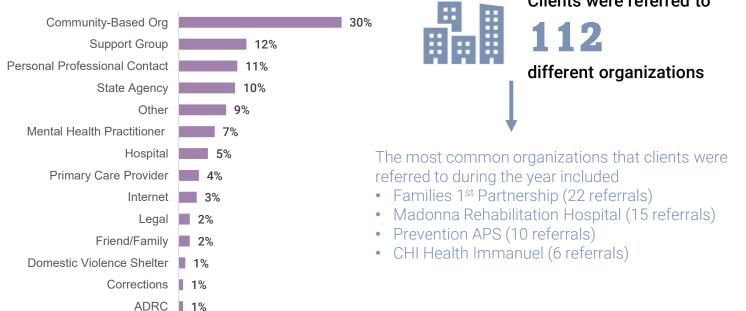


During the next funding year, a "future needs" status will be available for Resource Facilitators to indicate areas of need that are noted by the client but may not be priority or addressed in the immediate future.

¹⁰ The areas of need in this report are primarily from clients served in 2023 based on fields available in the new database.
¹¹ The following categories were selected 2% of the time (n=6): Communication; Education (Pre-K -12); Employment (Accommodations); Home (Repair / Modification / Maintenance); Physical Health (Other); Health Insurance/Long Term Care; Housing (Stability); Personal Support System (Professionals). The following categories were selected 1% of the time (n=2): Employment (Other); Home (Other); Intimate Partner Violence / Human Trafficking; Self-Care/Daily Routine; Volunteering; Education (Higher Education); Food / Nutrition; Physical Health (Dental); Housing (Other); Legal (Family / Guardianship / POA); Legal (Other); Substance Use

¹² Closed cases indicate the client is not actively being served by a Resource Facilitator while open cases indicate the client is still receiving support from the Resource Facilitator to address their areas of need.





¹³ The referrals included in this report are primarily from clients served in 2023 to reflect the new data collection mechanism ⁶ for tracking referrals.